




ENVIRONMENTAL PRODUCT DECLARATION

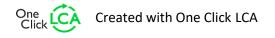
IN ACCORDANCE WITH EN 15804+A2 & ISO 14025 / ISO 21930

Integra 4000 Series Fire Rated Riser Doors Bilco Access Solutions Limited t/a Profab Access



EPD HUB, HUB-1352

Published on 26.04.2024, last updated on 26.04.2024, valid until 26.04.2029.









GENERAL INFORMATION

MANUFACTURER

Manufacturer	Bilco Access Solutions Limited t/a Profab Access
Address	Innovation Drive Wolverhampton West Midlands WV9 5GA United Kingdom
Contact details	technical@profabaccess.com
Website	https://profabaccess.com/

EPD STANDARDS, SCOPE AND VERIFICATION

Program operator	EPD Hub, hub@epdhub.com
Reference standard	EN 15804+A2:2019 and ISO 14025
PCR	EPD Hub Core PCR version 1.1, 5 Dec 2023
Sector	Construction product
Category of EPD	Third-party verified EPD
Parent EPD number	-
Scope of the EPD	Cradle to gate with options, A4, and modules C1-C4, D
EPD author	Lara Coutinho - Tyman UK&I
EPD verification	Independent verification of this EPD and data, according to ISO 14025:
	☐ Internal verification ☐ External verification
EPD verifier	Haiha Nguyen, as an authorized verifier acting for EPD Hub Limited

The manufacturer has the sole ownership, liability, and responsibility for the EPD. EPDs within the same product category but from different programs may not be comparable. EPDs of construction products may not be comparable if they do not comply with EN 15804 and if they are not compared in a building context.

PRODUCT

Product name	Integra 4000 Series Riser Doors
Additional labels	Fire Rated
Product reference	
Place of production	United Kingdom
Period for data	from December 2022 to November 2023
Averaging in EPD	No averaging
Variation in GWP-fossil for A1-A3	- %

ENVIRONMENTAL DATA SUMMARY

Declared unit	1m2 of Fire Rated Door
Declared unit mass	28.78 kg
GWP-fossil, A1-A3 (kgCO2e)	7.61E+01
GWP-total, A1-A3 (kgCO2e)	7.35E+01
Secondary material, inputs (%)	30.1
Secondary material, outputs (%)	94.1
Total energy use, A1-A3 (kWh)	297
Net freshwater use, A1-A3 (m3)	0.81





PRODUCT AND MANUFACTURER

ABOUT THE MANUFACTURER

Bilco UK, Profab Access and Howe Green together form Access 360, a division of Tyman UK & Ireland, providing a total manufacturing solution for roof, ceiling, wall and floor access products to the construction industry. Profab Access is a leading designer and manufacturer of concealed, fire rated and non-fire rated riser doors and access panels. With our innovative approach we continue to launch new products, provide project assistance, educate the market through RIBA accredited CPDs and are proud members of Made in Britain.

PRODUCT DESCRIPTION

Profab Access riser doors can be found in the corridors, hallways and staircases of commercial offices, prestigious developments, hotels and public buildings all over the world. INTEGRA 4000 SERIES riser doors are available as single, double or multipart door sets. They are supplied with our patented PRECISION adjustable frame for a seamless finish and are bidirectionally fire-tested delivering the highest standards in fire certification and legal compliance without compromising on architectural design or building aesthetics. INTEGRA 4000 SERIES FIRE-RATED riser doors are specified by architects seeking a higher performance, fire-rated alternative to traditional timber riser doors for commercial and residential buildings where concealed maintenance-free access is required to mechanical or electrical services within the riser shaft. The INTEGRA 4000 SERIES FIRE-RATED riser door has been designed to not impair the fire resistance performance of the fire-rated wall it is installed in.

The variant used in this LCA was based on a 900 x 2400 mm single-door frame size including doorleaf+ accessories, and all materials and processes have been scaled down to 1 m2.

Further information can be found at https://profabaccess.com/.

PRODUCT RAW MATERIAL MAIN COMPOSITION

Raw material category	Amount, mass- %	Material origin
Metals	93	UK, China
Minerals	6	UK
Fossil materials	1	UK
Bio-based materials	-	-

BIOGENIC CARBON CONTENT

Product's biogenic carbon content at the factory gate

Biogenic carbon content in product, kg C	0
Biogenic carbon content in packaging, kg C	1.107

FUNCTIONAL UNIT AND SERVICE LIFE

Declared unit	1m2 of Fire Rated Door
Mass per declared unit	28.78 kg
Functional unit	
Reference service life	

SUBSTANCES, REACH - VERY HIGH CONCERN

The product does not contain any REACH SVHC substances in amounts greater than 0,1 % (1000 ppm).







PRODUCT LIFE-CYCLE

SYSTEM BOUNDARY

This EPD covers the life-cycle modules listed in the following table.

Pro	oduct st	tage		embly age			U	Jse sta	ge			E	nd of	Beyond the system boundari es					
A1	A2	A3	A4	A5	B1	B2	В3	B4	B5	В6	B7	C1	C2	C3	C4		D		
x	x	x	x	MN D	MN D	MN D	MN D	MN D	MN D	MN D	MN D	x	x	x	x	x	x		
Raw materials	Transport	Manufacturing	Transport	Assembly	Use	Maintenance	Repair	Replacement	Refurbishment	Operational energy	Operational water use	Deconstr./demol.	Transport	Waste processing	Disposal	Reuse	Recovery	Recycling	

Modules not declared = MND, Modules not relevant = MNR.

MANUFACTURING AND PACKAGING (A1-A3)

The environmental impacts considered for the product stage cover the manufacturing of raw materials used in the production as well as packaging materials and other ancillary materials. Also, fuels used by machines, and handling of waste formed in the production processes at the manufacturing facilities are included in this stage. The study also considers the material losses occurring during the manufacturing processes as well as losses during electricity transmission.

The product is made of sheet steel, and the raw materials are transported to the production facility, where the main manufacturing processes include punching, folding and welding before receiving a powder coating and during assembly plasterboard, insulation and components are added. The manufacturing process requires electricity and fuels for the different equipment. Certain ancillary materials are also included. Waste steel generated during production is recycled, and losses of raw materials that

occurred during the manufacturing process and the disposal of waste powder coating as hazardous waste were considered. The finished product is packaged in plastic film and put on wooden pallets before being sent to the installation site by lorry.

TRANSPORT AND INSTALLATION (A4-A5)

Transportation impacts occurring from final product delivery to a construction site (A4) cover fuel direct exhaust emission, environmental impacts of fuel production, as well as related infrastructure emissions.

The transportation distance is calculated to be an average of 230 km by lorry. Installation guides are available to assist the contractor with the correct installation of the product and any ancillaries.

PRODUCT USE AND MAINTENANCE (B1-B7)

This EPD does not cover the use phase. Air, soil, and water impacts during the use phase have not been studied.

PRODUCT END OF LIFE (C1-C4, D)

For the removal of the structural products, a conservative estimate for energy (0.001kWh/product kg) for using cranes or wrecking balls was made. It is assumed that 100% of the waste is collected and transported to a regulated waste treatment centre. We took a conservative approach and assumed a 100km distance between the construction site and the nearest waste contractor facility, transported by lorry. At the end of the product service life, it is recommended that the steel is sent to a metal recycling centre, rockwool and plasterboard are sent to a specialist recycling centre. Approximately 92% of steel, rockwool, plasterboard and accessories are assumed to be recycled based on UK Government C&D (construction and demolition) 2020 waste statistics. It is assumed that the remaining 8% of steel, rockwool, plasterboard and accessories are sent to landfill for final disposal. The packaging materials used for this product are recommended to be reused (wooden pallets), recycled or incinerated for energy recovery wherever possible. We have modelled the most likely scenario for these materials based on the current UK market.





MANUFACTURING PROCESS

A1 Materials

Sourcing of raw materials

A2 Transport

 Raw materials transported to the manufacturing site

A3 Manufacturing

- Punching
- FoldingWelding
- Powder coating
- Final assembly
- Packaging

A4 Construction

 Transport of the product from manufacturing to building site

C1-C4 End of life

- Deconstruction/ demolition
- Transport
- Waste processing/disposal







LIFE-CYCLE ASSESSMENT

CUT-OFF CRITERIA

The study does not exclude any modules or processes which are stated mandatory in the reference standard and the applied PCR. The study does not exclude any hazardous materials or substances. The study includes all major raw material and energy consumption. All inputs and outputs of the unit processes, for which data is available for, are included in the calculation. There is no neglected unit process more than 1% of total mass or energy flows. The module specific total neglected input and output flows also do not exceed 5% of energy usage or mass.

ALLOCATION, ESTIMATES AND ASSUMPTIONS

Allocation is required if some material, energy, and waste data cannot be measured separately for the product under investigation. All allocations are done as per the reference standards and the applied PCR. In this study, allocation has been done in the following ways:

Data type	Allocation
Raw materials	Allocated by mass or volume
Packaging materials	Allocated by mass or volume
Ancillary materials	Allocated by mass or volume
Manufacturing energy and waste	Allocated by mass or volume

AVERAGES AND VARIABILITY

Type of average	No averaging
Averaging method	Not applicable
Variation in GWP-fossil for A1-A3	- %

This is based on a single-manufacturing

LCA SOFTWARE AND BIBLIOGRAPHY

This EPD has been created using One Click LCA EPD Generator. The LCA and EPD have been prepared according to the reference standards and ISO 14040/14044. The EPD Generator uses Ecoinvent v3.8, Plastics Europe, Federal LCA Commons and One Click LCA databases as sources of environmental data.





ENVIRONMENTAL IMPACT DATA

CORE ENVIRONMENTAL IMPACT INDICATORS – EN 15804+A2, PEF

Impact category	Unit	A1	A2	A3	A1-A3	A4	A5	B1	B2	В3	B4	B5	В6	B7	C1	C2	С3	C4	D
GWP – total ¹⁾	kg CO₂e	7.16E+01	3.50E-01	1.60E+00	7.35E+01	1.20E+00	0.00E+00	MND	9.27E-03	3.43E-01	2.28E+00	1.30E+00	-2.85E+01						
GWP – fossil	kg CO₂e	7.15E+01	3.50E-01	4.22E+00	7.61E+01	1.20E+00	0.00E+00	MND	9.27E-03	3.43E-01	7.63E-01	1.88E-01	-2.85E+01						
GWP – biogenic	kg CO₂e	0.00E+00	2.83E-05	-2.63E+00	-2.63E+00	0.00E+00	0.00E+00	MND	0.00E+00	0.00E+00	1.52E+00	1.11E+00	0.00E+00						
GWP – LULUC	kg CO₂e	5.91E-02	1.60E-04	1.05E-02	6.97E-02	5.01E-04	0.00E+00	MND	9.23E-07	1.59E-04	5.01E-04	1.65E-05	-3.01E-03						
Ozone depletion pot.	kg CFC ₋₁₁ e	4.93E-06	7.49E-08	3.53E-07	5.36E-06	2.58E-07	0.00E+00	MND	1.98E-09	7.90E-08	5.22E-08	7.61E-09	-1.44E-06						
Acidification potential	mol H+e	1.32E+00	2.33E-03	1.61E-02	1.34E+00	3.52E-03	0.00E+00	MND	9.63E-05	1.25E-03	5.31E-03	7.62E-03	-6.64E-02						
EP-freshwater ²⁾	kg Pe	3.46E-03	2.76E-06	1.36E-04	3.60E-03	1.02E-05	0.00E+00	MND	3.07E-08	2.67E-06	2.02E-05	3.60E-07	-1.23E-03						
EP-marine	kg Ne	9.59E-02	5.32E-04	4.97E-03	1.01E-01	7.03E-04	0.00E+00	MND	4.26E-05	3.34E-04	1.33E-03	1.55E-04	-2.56E-02						
EP-terrestrial	mol Ne	5.14E+00	5.92E-03	4.44E-02	5.19E+00	7.82E-03	0.00E+00	MND	4.67E-04	3.68E-03	1.49E-02	1.65E-03	-2.88E-01						
POCP ("smog") ³⁾	kg NMVOCe	3.05E-01	1.76E-03	1.15E-02	3.18E-01	2.93E-03	0.00E+00	MND	1.29E-04	1.24E-03	4.03E-03	8.80E-04	-1.23E-01						
ADP-minerals & metals ⁴⁾	kg Sbe	4.24E-03	1.15E-06	3.43E-05	4.28E-03	4.24E-06	0.00E+00	MND	4.70E-09	9.84E-07	4.84E-05	9.92E-08	-7.58E-04						
ADP-fossil resources	MJ	8.64E+02	5.00E+00	9.62E+01	9.65E+02	1.73E+01	0.00E+00	MND	1.25E-01	5.13E+00	5.50E+00	5.53E-01	-3.02E+02						
Water use ⁵⁾	m³e depr.	3.28E+01	2.13E-02	1.40E+00	3.43E+01	7.67E-02	0.00E+00	MND	3.35E-04	2.34E-02	1.11E-01	5.58E-02	-5.97E+00						

¹⁾ GWP = Global Warming Potential; 2) EP = Eutrophication potential. Required characterisation method and data are in kg P-eq. Multiply by 3,07 to get PO4e; 3) POCP = Photochemical ozone formation; 4) ADP = Abiotic depletion potential; 5) EN 15804+A2 disclaimer for Abiotic depletion and Water use and optional indicators except Particulate matter and Ionizing radiation, human health. The results of these environmental impact indicators shall be used with care as the uncertainties on these results are high or as there is limited experience with the indicator.

ADDITIONAL (OPTIONAL) ENVIRONMENTAL IMPACT INDICATORS – EN 15804+A2, PEF

Impact category	Unit	A1	A2	А3	A1-A3	A4	A5	B1	B2	В3	B4	B5	В6	В7	C1	C2	С3	C4	D
Particulate matter	Incidence	1.42E-05	2.58E-08	1.56E-07	1.43E-05	9.53E-08	0.00E+00	MND	2.58E-09	3.46E-08	1.84E-07	2.11E-08	-1.73E-06						
Ionizing radiation ⁶⁾	kBq U235e	6.01E+00	2.33E-02	2.53E+00	8.56E+00	8.12E-02	0.00E+00	MND	5.73E-04	2.54E-02	5.96E-02	2.47E-03	7.68E-01						
Ecotoxicity (freshwater)	CTUe	3.58E+03	4.42E+00	6.47E+01	3.65E+03	1.59E+01	0.00E+00	MND	7.49E-02	4.48E+00	2.43E+01	2.55E+00	-7.63E+02						
Human toxicity, cancer	CTUh	3.64E-07	1.41E-10	3.02E-09	3.67E-07	4.48E-10	0.00E+00	MND	2.87E-12	1.21E-10	1.01E-09	9.15E-11	2.18E-07						
Human tox. non-cancer	CTUh	2.55E-06	3.92E-09	4.93E-08	2.60E-06	1.44E-08	0.00E+00	MND	5.42E-11	4.41E-09	3.19E-08	2.79E-09	-6.55E-07						







SQP ⁷⁾	-	2.60E+02	3.19E+00	1.67E+02	4.31E+02	1.22E+01	0.00E+00	MND	1.62E-02	4.98E+00	9.97E+00	8.46E-01	-1.19E+02							
																			4	

6) EN 15804+A2 disclaimer for Ionizing radiation, human health. This impact category deals mainly with the eventual impact of low dose ionizing radiation on human health of the nuclear fuel cycle. It does not consider effects due to possible nuclear accidents, occupational exposure nor due to radioactive waste disposal in underground facilities. Potential ionizing radiation from the soil, from radon and from some construction materials is also not measured by this indicator; 7) SQP = Land use related impacts/soil quality.

USE OF NATURAL RESOURCES

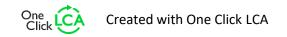
Impact category	Unit	A1	A2	А3	A1-A3	A4	A5	B1	B2	В3	B4	B5	В6	B7	C1	C2	С3	C4	D
Renew. PER as energy ⁸⁾	MJ	8.44E+01	5.66E-02	2.84E+01	1.13E+02	2.06E-01	0.00E+00	MND	7.13E-04	6.50E-02	8.90E-01	1.30E-02	-2.88E+01						
Renew. PER as material	MJ	0.00E+00	0.00E+00	2.29E+01	2.29E+01	0.00E+00	0.00E+00	MND	0.00E+00	0.00E+00	-1.32E+01	-9.66E+00	0.00E+00						
Total use of renew. PER	MJ	8.44E+01	5.66E-02	5.12E+01	1.36E+02	2.06E-01	0.00E+00	MND	7.13E-04	6.50E-02	-1.23E+01	-9.65E+00	-2.88E+01						
Non-re. PER as energy	MJ	8.60E+02	5.00E+00	9.22E+01	9.57E+02	1.74E+01	0.00E+00	MND	1.25E-01	5.13E+00	5.50E+00	5.53E-01	-2.74E+02						
Non-re. PER as material	MJ	3.02E+00	0.00E+00	3.87E+00	6.89E+00	0.00E+00	0.00E+00	MND	0.00E+00	0.00E+00	-4.51E+00	-2.38E+00	0.00E+00						
Total use of non-re. PER	MJ	8.63E+02	5.00E+00	9.61E+01	9.64E+02	1.74E+01	0.00E+00	MND	1.25E-01	5.13E+00	9.95E-01	-1.83E+00	-2.74E+02						
Secondary materials	kg	8.65E+00	1.74E-03	9.80E-01	9.63E+00	5.79E-03	0.00E+00	MND	4.88E-05	1.56E-03	6.09E-03	3.78E-04	1.34E+01						
Renew. secondary fuels	MJ	4.19E-02	1.99E-05	4.33E-01	4.75E-01	7.50E-05	0.00E+00	MND	1.59E-07	1.64E-05	2.85E-04	4.90E-06	-7.78E-02						
Non-ren. secondary fuels	MJ	0.00E+00	0.00E+00	0.00E+00	0.00E+00	0.00E+00	0.00E+00	MND	0.00E+00	0.00E+00	0.00E+00	0.00E+00	0.00E+00						
Use of net fresh water	m³	7.75E-01	5.65E-04	3.35E-02	8.09E-01	2.07E-03	0.00E+00	MND	7.57E-06	6.60E-04	3.46E-03	7.12E-04	-1.16E-01						

⁸⁾ PER = Primary energy resources.

END OF LIFE – WASTE

Impact category	Unit	A1	A2	A3	A1-A3	A4	A5	B1	B2	В3	B4	B5	В6	B7	C1	C2	С3	C4	D
Hazardous waste	kg	2.40E+01	7.18E-03	2.29E-01	2.42E+01	2.51E-02	0.00E+00	MND	1.67E-04	6.40E-03	3.60E-02	5.47E-04	-8.86E+00						
Non-hazardous waste	kg	1.39E+02	1.09E-01	4.12E+00	1.43E+02	4.01E-01	0.00E+00	MND	1.17E-03	1.08E-01	1.21E+00	2.42E+00	-3.77E+01						
Radioactive waste	kg	2.27E-03	3.35E-05	6.76E-04	2.98E-03	1.15E-04	0.00E+00	MND	8.78E-07	3.47E-05	3.23E-05	1.44E-06	-6.12E-06						

END OF LIFE – OUTPUT FLOWS







Impact category	Unit	A1	A2	A3	A1-A3	A4	A5	B1	B2	В3	B4	B5	В6	В7	C1	C2	С3	C4	D
Components for re-use	kg	0.00E+00	0.00E+00	0.00E+00	0.00E+00	0.00E+00	0.00E+00	MND	0.00E+00	0.00E+00	0.00E+00	0.00E+00	0.00E+00						
Materials for recycling	kg	4.57E-01	0.00E+00	6.41E+00	6.87E+00	0.00E+00	0.00E+00	MND	0.00E+00	0.00E+00	2.71E+01	0.00E+00	-4.20E-01						
Materials for energy rec	kg	0.00E+00	0.00E+00	0.00E+00	0.00E+00	0.00E+00	0.00E+00	MND	0.00E+00	0.00E+00	0.00E+00	0.00E+00	0.00E+00						
Exported energy	MJ	0.00E+00	0.00E+00	0.00E+00	0.00E+00	0.00E+00	0.00E+00	MND	0.00E+00	0.00E+00	0.00E+00	0.00E+00	0.00E+00						





ENVIRONMENTAL IMPACTS – EN 15804+A1, CML / ISO 21930

Impact category	Unit	A1	A2	A3	A1-A3	A4	A5	B1	B2	В3	B4	B5	В6	B7	C1	C2	C3	C4	D
Global Warming Pot.	kg CO₂e	6.91E+01	3.47E-01	4.21E+00	7.37E+01	1.18E+00	0.00E+00	MND	9.16E-03	3.39E-01	7.59E-01	1.86E-01	-2.71E+01						
Ozone depletion Pot.	kg CFC ₋₁₁ e	4.71E-06	5.93E-08	3.05E-07	5.07E-06	2.05E-07	0.00E+00	MND	1.57E-09	6.26E-08	4.22E-08	6.16E-09	-1.50E-06						
Acidification	kg SO₂e	7.93E-01	1.88E-03	1.23E-02	8.07E-01	2.89E-03	0.00E+00	MND	6.86E-05	9.92E-04	4.21E-03	6.91E-03	-2.39E-02						
Eutrophication	kg PO ₄ ³e	2.65E-01	2.91E-04	5.93E-03	2.71E-01	6.37E-04	0.00E+00	MND	1.59E-05	2.22E-04	3.53E-03	3.61E-04	-4.76E-02						
POCP ("smog")	kg C ₂ H ₄ e	2.85E-02	6.59E-05	7.86E-04	2.94E-02	1.43E-04	0.00E+00	MND	1.50E-06	4.25E-05	1.67E-04	2.75E-04	-1.36E-02						
ADP-elements	kg Sbe	3.98E-03	1.12E-06	3.33E-05	4.02E-03	4.14E-06	0.00E+00	MND	4.62E-09	9.57E-07	4.84E-05	8.72E-08	-4.30E-04						
ADP-fossil	MJ	8.63E+02	5.00E+00	9.60E+01	9.64E+02	1.73E+01	0.00E+00	MND	1.25E-01	5.13E+00	5.50E+00	5.53E-01	-2.78E+02						





ENVIRONMENTAL IMPACTS – TRACI 2.1. / ISO 21930

Impact category	Unit	A1	A2	А3	A1-A3	A4	A5	B1	B2	В3	B4	B5	В6	B7	C1	C2	С3	C4	D
Global Warming Pot.	kg CO₂e	6.69E+01	3.47E-01	4.17E+00	7.14E+01	1.18E+00	0.00E+00	MND	9.20E-03	3.39E-01	7.57E-01	1.87E-01	-2.51E+01						
Ozone Depletion	kg CFC ₋₁₁ e	4.41E-06	5.93E-08	3.00E-07	4.77E-06	2.04E-07	0.00E+00	MND	1.57E-09	6.26E-08	4.21E-08	6.16E-09	-1.21E-06						
Acidification	kg SO₂e	5.48E+01	1.06E-01	7.13E-01	5.56E+01	1.58E-01	0.00E+00	MND	4.98E-03	5.85E-02	2.49E-01	3.04E-01	-5.50E+00						
Eutrophication	kg Ne	5.21E-02	1.52E-04	2.18E-03	5.44E-02	3.94E-04	0.00E+00	MND	7.24E-06	1.34E-04	2.37E-04	6.92E-05	-4.36E-03						
POCP ("smog")	kg O₃e	1.69E-01	1.37E-03	9.28E-03	1.79E-01	1.82E-03	0.00E+00	MND	1.10E-04	8.63E-04	3.36E-03	3.87E-04	4.20E-02						
ADP-fossil	MJ	5.63E+01	6.83E-01	8.46E+00	6.55E+01	2.36E+00	0.00E+00	MND	1.78E-02	7.04E-01	5.36E-01	7.47E-02	-1.39E+01						





VERIFICATION STATEMENT

VERIFICATION PROCESS FOR THIS EPD

This EPD has been verified in accordance with ISO 14025 by an independent, third-party verifier by reviewing results, documents and compliancy with reference standard, ISO 14025 and ISO 14040/14044, following the process and checklists of the program operator for:

- This Environmental Product Declaration
- The Life-Cycle Assessment used in this EPD
- The digital background data for this EPD

Why does verification transparency matter? Read more online
This EPD has been generated by One Click LCA EPD generator, which has been verified and approved by the EPD Hub.

THIRD-PARTY VERIFICATION STATEMENT

I hereby confirm that, following detailed examination, I have not established any relevant deviations by the studied Environmental Product Declaration (EPD), its LCA and project report, in terms of the data collected and used in the LCA calculations, the way the LCA-based calculations have been carried out, the presentation of environmental data in the EPD, and other additional environmental information, as present with respect to the procedural and methodological requirements in ISO 14025:2010 and reference standard.

I confirm that the company-specific data has been examined as regards plausibility and consistency; the declaration owner is responsible for its factual integrity and legal compliance.

I confirm that I have sufficient knowledge and experience of construction products, this specific product category, the construction industry, relevant standards, and the geographical area of the EPD to carry out this verification.

I confirm my independence in my role as verifier; I have not been involved in the execution of the LCA or in the development of the declaration and have no conflicts of interest regarding this verification.

HaiHa Nguyen, as an authorized verifier acting for EPD Hub Limited 26.04.2024



